

Phone: 941-757-3696 Info@wfhinspect.com www.wfhinspect.com

Wind Mitigation Inspection

Village Brooke

3235-3239 Beneva Rd Sarasota FL, 34232

07/14/2023



Note to Policyholder:

Questions regarding the results of this inspection should be directed to a member of our Quality Assurance team by dialing the number listed above, or by simply emailing us at <u>info@wfhinspect.com</u>

Questions regarding the impact of this inspection and your insurance coverage or premiums should be directed to either your trusted insurance agent or your insurance carrier.

Limitation of Liability: West Florida Home Inspections, LLC inspections are purely observational in nature and based upon the accessible areas of the structure as well as any available documentation provided to the inspector during the time of inspection. West Florida Home Inspections, LLC is solely verifying the presence or lack thereof of mitigation features associated with the form, and makes no warranty, express or implied, regarding the suitability or condition of the structure under any circumstances.

Uniform Mitigation Verification Inspection Form

Maintain a copy of this form and any documentation provided with the insurance policy

Inspection Date: 07/14/2023							
Owner Information							
Owner Name: Village Brooke Contact Person:							
Address: 3235-3239 Beneva Rd		Home Phone:					
City: Sarasota	Zip:	34232	Work Phone:				
County: Sarasota			Cell Phone: (941) 922-0141				
Insurance Company:			Policy #:				
Year of Home: 1978	# of Stories: 2		Email: villagebrooke1@gmail.com				

NOTE: Any documentation used in validating the compliance or existence of each construction or mitigation attribute must accompany this form. At least one photograph must accompany this form to validate each attribute marked in questions 3 though 7. The insurer may ask additional questions regarding the mitigated feature(s) verified on this form.

- 1. Building Code: Was the structure built in compliance with the Florida Building Code (FBC 2001 or later) OR for homes located in the HVHZ (Miami-Dade or Broward counties), South Florida Building Code (SFBC-94)?
 - A. Built in compliance with the FBC: Year Built <u>1978</u>. For homes built in 2002/2003 provide a permit application with a date after 3/1/2002: Building Permit Application Date (MM/DD/YYYY) /////
 - B. For the HVHZ Only: Built in compliance with the SFBC-94: Year Built . For homes built in 1994, 1995, and 1996 provide a permit application with a date after 9/1/1994: Building Permit Application Date (MM/DD/YYYY) ////
 - C. Unknown or does not meet the requirements of Answer "A" or "B"
- 2. Roof Covering: Select all roof covering types in use. Provide the permit application date OR FBC/MDC Product Approval number OR Year of Original Installation/Replacement OR indicate that no information was available to verify compliance for each roof covering identified.

2.1 Roof Covering Type:	Permit Application Date	FBC or MDC Product Approval #	Year of Original Installation or Replacement	No Information Provided for Compliance
1. Asphalt/Fiberglass Shingle	//			
2. Concrete/Clay Tile	/			
3. Metal	11/30/2010	10 045335 00		
4. Built Up	/			
5. Membrane	11/30/2010	10 045335 00		
6. Other	//			

- A. All roof coverings listed above meet the FBC with a FBC or Miami-Dade Product Approval listing current at time of installation OR have a roofing permit application date on or after 3/1/02 OR the roof is original and built in 2004 or later.
 - B. All roof coverings have a Miami-Dade Product Approval listing current at time of installation OR (for the HVHZ only) a roofing permit application after 9/1/1994 and before 3/1/2002 OR the roof is original and built in 1997 or later.
 - C. One or more roof coverings do not meet the requirements of Answer "A" or "B".
 - D. No roof coverings meet the requirements of Answer "A" or "B".
- 3. Roof Deck Attachment: What is the weakest form of roof deck attachment?

A. Plywood/Oriented strand board (OSB) roof sheathing attached to the roof truss/rafter (spaced a maximum of 24" inches o.c.) by staples or 6d nails spaced at 6" along the edge and 12" in the field. -OR- Batten decking supporting wood shakes or wood shingles. -OR- Any system of screws, nails, adhesives, other deck fastening system or truss/rafter spacing that has an equivalent mean uplift less than that required for Options B or C below.

B. Plywood/OSB roof sheathing with a minimum thickness of 7/16" inch attached to the roof truss/rafter (spaced a maximum of 24" inches o.c.) by 8d common nails spaced a maximum of 12" inches in the field.-OR- Any system of screws, nails, adhesives, other deck fastening system or truss/rafter spacing that is shown to have an equivalent or greater resistance 8d nails spaced a maximum of 12 inches in the field or has a mean uplift resistance of at least 103 psf.

C. Plywood/OSB roof sheathing with a minimum thickness of 7/16" inch attached to the roof truss/rafter (spaced a maximum of 24" inches o.c.) by 8d common nails spaced a maximum of 6" inches in the field. -OR- Dimensional lumber/Tongue & Groove decking with a minimum of 2 nails per board (or 1 nail per board if each board is equal to or less than 6 inches in width). -OR-Any system of screws, nails, adhesives, other deck fastening system or truss/rafter spacing that is shown to have an equivalent Sarasota

Inspectors Initials TG Property Address_ 3235-3239 Beneva Rd

*This verification form is valid for up to five (5) years provided no material changes have been made to the structure. OIR-B1-1802 (Rev. 01/12) Adopted by Rule 69O-170.0155 Page 1 of 4

		or greater resistance than 8d common nails spaced a maximum of 6 inches in the field or has a mean uplift resistance of at leas 182 psf.
		D. Reinforced Concrete Roof Deck.
	\Box	E. Other:
		F. Unknown or unidentified.
		G. No attic access.
4.		of to Wall Attachment: What is the <u>WEAKEST</u> roof to wall connection? (Do not include attachment of hip/valley jacks within the of the inside or outside corner of the roof in determination of WEAKEST type)
	Ш	A. Toe Nails
		Truss/rafter anchored to top plate of wall using nails driven at an angle through the truss/rafter and attached to the top plate of the wall, or
		Metal connectors that do not meet the minimal conditions or requirements of B, C, or D
	Mi	nimal conditions to qualify for categories B, C, or D. All visible metal connectors are:
		Secured to truss/rafter with a minimum of three (3) nails, and
		Attached to the wall top plate of the wall framing, or embedded in the bond beam, with less than a ¹ / ₂ " gap from the blocking or truss/rafter and blocked no more than 1.5" of the truss/rafter, and free of visible severe corrosion.
		B. Clips
		Metal connectors that do not wrap over the top of the truss/rafter, or
	_	Metal connectors with a minimum of 1 strap that wraps over the top of the truss/rafter and does not meet the nation position requirements of C or D, but is secured with a minimum of 3 nails.
	\Box	C. Single Wraps
	_	Metal connectors consisting of a single strap that wraps over the top of the truss/rafter and is secured with minimum of 2 nails on the front side and a minimum of 1 nail on the opposing side.
	Ш	D. Double Wraps
		Metal Connectors consisting of 2 separate straps that are attached to the wall frame, or embedded in the bond beam, on either side of the truss/rafter where each strap wraps over the top of the truss/rafter and is secured with a minimum of 2 nails on the front side, and a minimum of 1 nail on the opposing side, or
		Metal connectors consisting of a single strap that wraps over the top of the truss/rafter, is secured to the wall on both sides, and is secured to the top plate with a minimum of three nails on each side.
		E. Structural Anchor bolts structurally connected or reinforced concrete roof.F. Other:
		G. Unknown or unidentified
		H. No attic access
5.		of Geometry: What is the roof shape? (Do not consider roofs of porches or carports that are attached only to the fascia or wall o host structure over unenclosed space in the determination of roof perimeter or roof area for roof geometry classification).
		A. Hip Roof Hip roof with no other roof shapes greater than 10% of the total roof system perimeter.
		B. Flat Roof Total length of non-hip features:feet; Total roof system perimeter:feet B. Flat Roof Roof on a building with 5 or more units where at least 90% of the main roof area has a roof slope of least them 2:12
		less than 2:12. Roof area with slope less than 2:12 sq ft; Total roof area sq ftC. Other RoofAny roof that does not qualify as either (A) or (B) above.
(G	We deep Devidence (CWD), (devidence devidence de la devidence de la devidence de la devidence de la devidence d
6.		 <u>ondary Water Resistance (SWR)</u>: (standard underlayments or hot-mopped felts do not qualify as an SWR) A. SWR (also called Sealed Roof Deck) Self-adhering polymer modified-bitumen roofing underlayment applied directly to the sheathing or foam adhesive SWR barrier (not foamed-on insulation) applied as a supplemental means to protect the
		dwelling from water intrusion in the event of roof covering loss.
		B. No SWR.C. Unknown or undetermined.
In	spec	tors Initials TG Property Address 3235-3239 Beneva Rd Sarasota

*This verification form is valid for up to five (5) years provided no material changes have been made to the structure or inaccuracies found on the form.

OIR-B1-1802 (Rev. 01/12) Adopted by Rule 69O-170.0155

Ispects and West Florida Home Inspections LLC | 239-896-3986 | 941-757-3696 | Info@Ispects.me

Opening Protection: What is the <u>weakest</u> form of wind borne debris protection installed on the structure? First, use the table to determine the weakest form of protection for each category of opening. Second, (a) check one answer below (A, B, C, N, or X) based upon the lowest protection level for ALL Glazed openings and (b) check the protection level for all Non-Glazed openings (.1, .2, or .3) as applicable.

•	ening Protection Level Chart		Non-Glazed Openings				
openi form (an "X" in each row to identify all forms of protection in use for each ng type. Check only one answer below (A thru X), based on the weakest of protection (lowest row) for any of the Glazed openings and indicate eakest form of protection (lowest row) for Non-Glazed openings.	Windows or Entry Doors	Garage Doors	Skylights	Glass Block	Entry Doors	Garage Doors
N/A	Not Applicable- there are no openings of this type on the structure		\sim	\times	\times		X
Α	Verified cyclic pressure & large missile (9-lb for windows doors/4.5 lb for skylights)						
В	Verified cyclic pressure & large missile (4-8 lb for windows doors/2 lb for skylights)						
С	Verified plywood/OSB meeting Table 1609.1.2 of the FBC 2007						
D	Verified Non-Glazed Entry or Garage doors indicating compliance with ASTM E 330, ANSI/DASMA 108, or PA/TAS 202 for wind pressure resistance						
N	Opening Protection products that appear to be A or B but are not verified						
IN	Other protective coverings that cannot be identified as A, B, or C						
х	No Windborne Debris Protection	\times				\times	

A. Exterior Openings Cyclic Pressure and 9-lb Large Missile (4.5 lb for skylights only) All Glazed openings are protected at a minimum, with impact resistant coverings or products listed as wind borne debris protection devices in the product approval system of the State of Florida or Miami-Dade County and meet the requirements of one of the following for "Cyclic Pressure and Large Missile Impact" (Level A in the table above).

- Miami-Dade County PA 201, 202, and 203
- Florida Building Code Testing Application Standard (TAS) 201, 202, and 203
- American Society for Testing and Materials (ASTM) E 1886 and ASTM E 1996
- Southern Standards Technical Document (SSTD) 12
- For Skylights Only: ASTM E 1886 and ASTM E 1996
- For Garage Doors Only: ANSI/DASMA 115

A.1 All Non-Glazed openings classified as A in the table above, or no Non-Glazed openings exist

A.2 One or More Non-Glazed openings classified as Level D in the table above, and no Non-Glazed openings classified as Level B, C, N, or X in the table above

A.3 One or More Non-Glazed Openings is classified as Level B, C, N, or X in the table above

B. Exterior Opening Protection- Cyclic Pressure and 4 to 8-lb Large Missile (2-4.5 lb for skylights only) All Glazed openings are protected, at a minimum, with impact resistant coverings or products listed as windborne debris protection devices in the product approval system of the State of Florida or Miami-Dade County and meet the requirements of one of the following for "Cyclic Pressure and Large Missile Impact" (Level B in the table above):

- ASTM E 1886 <u>and</u> ASTM E 1996 (Large Missile 4.5 lb.)
- SSTD 12 (Large Missile 4 lb. to 8 lb.)
- For Skylights Only: ASTM E 1886 and ASTM E 1996 (Large Missile 2 to 4.5 lb.)

B.1 All Non-Glazed openings classified as A or B in the table above, or no Non-Glazed openings exist

B.2 One or More Non-Glazed openings classified as Level D in the table above, and no Non-Glazed openings classified as Level C, N, or X in the table above

B.3 One or More Non-Glazed openings is classified as Level C, N, or X in the table above

<u>C</u> .	Exterior	Opening	Protection-	Wood	Structural	Panels	meeting	FBC	2007	All	Glazed	openings	are	covered	with
 ply	wood/OS	B meeting	the requireme	ents of T	Table 1609.1	.2 of the	FBC 2007	7 (Lev	el C in	the	table abc	ove).			

C.1 All Non-Glazed openings classified as A, B, or C in the table above, or no Non-Glazed openings exist

C.2 One or More Non-Glazed openings classified as Level D in the table above, and no Non-Glazed openings classified as Level N or X in the table above

C.3 One or More Non-Glazed openings is classified as Level N or X in the table above

Inspectors Initials TG Property Address 3235-3239 Beneva Rd Sarasota	spectors Initials TG Property Address 3235-3239 Beneva Rd	Sarasota	
--	---	----------	--

*This verification form is valid for up to five (5) years provided no material changes have been made to the structure or inaccuracies found on the form.

OIR-B1-1802 (Rev. 01/12) Adopted by Rule 69O-170.0155

Page 3 of 4

Ispects and West Florida Home Inspections LLC | 239-896-3986 | 941-757-3696 | Info@Ispects.me

C	N. Exterior Opening Protection (unverified shutter protective coverings not meeting the requirements of A with no documentation of compliance (Level N in the t	answer "A", "B", or C" or					
	N.1 All Non-Glazed openings classified as Level A, B, C,	· · · · · · · · · · · · · · · · · · ·	Non Glazed openings exist				
	 N.1 All Non-Glazed openings classified as Level A, B, C, N.2 One or More Non-Glazed openings classified as Level table above 						
	N.3 One or More Non-Glazed openings is classified as Lev	vel X in the table above					
			d Level X in the table above.				
	MITIGATION INSPECTIONS MUST Section 627.711(2), Florida Statutes, prov	~					
	ified Inspector Name: Tronn Goehring	License Type: State Licensed Home Inspe					
Insp	West Florida Home Inspections		(941) 757-3696				
Qı	alified Inspector – I hold an active license as a	a: (check one)					
	Home inspector licensed under Section 468.8314, Florida Statu training approved by the Construction Industry Licensing Board	tes who has completed the st					
Ц	Building code inspector certified under Section 468.607, Florid						
	General, building or residential contractor licensed under Section						
Ц	Professional engineer licensed under Section 471.015, Florida S						
Н	Professional architect licensed under Section 481.213, Florida S						
	Any other individual or entity recognized by the insurer as poss verification form pursuant to Section 627.711(2), Florida Statut		ations to properly complete a uniform mitigation				
	lividuals other than licensed contractors licensed under						
	<u>der Section 471.015, Florida Statutes, must inspect the s</u> ensees under s.471.015 or s.489.111 may authorize a dir						
	perience to conduct a mitigation verification inspection.	reet employee who posse	sses the requisite skin, knowledge, and				
I.	Tronn Goehring am a qualified inspector	and I personally perform	ned the inspection or (<i>licensed</i>				
-, _	(print name)	und i personany periori	ica die inspection of (accused				
con	stractors and professional engineers only) I had my empl) perform the inspection ne of inspector)				
an	and I agree to be responsible for his/her work.						
Qu	alified Inspector Signature:	Date:	07/14/2023				
<u>sut</u> apj cer	individual or entity who knowingly or through gross n bject to investigation by the Florida Division of Insuran propriate licensing agency or to criminal prosecution. (S tifies this form shall be directly liable for the miscondu formed the inspection.	ce Fraud and may be sul Section 627.711(4)-(7), F	oject to administrative action by the lorida Statutes) The Qualified Inspector who				
	meowner to complete: I certify that the named Qualific idence identified on this form and that proof of identification						
Sig	Signature: Date:07/14/2023						
~-2							
obt	individual or entity who knowingly provides or utters a ain or receive a discount on an insurance premium to v the first degree. (Section 627.711(7), Florida Statutes)						
	e definitions on this form are for inspection purposes or offering protection from hurricanes.	nly and cannot be used to	o certify any product or construction feature				
Ins	pectors Initials TG Property Address 3235-3239 E	Beneva Rd	Sarasota				
*T	pectors Initials <u>TG</u> Property Address <u>3235-3239</u> E his verification form is valid for up to five (5) years pro ccuracies found on the form.						

Ispects and West Florida Home Inspections LLC | 239-896-3986 | 941-757-3696 | Info@Ispects.me



Front Elevation

Address



Left Elevation




Right Elevation



Rear Elevation



Rear Elevation



Roof Covering

corrugated concrete deck form








100% reinforced masonry






Unverified/Unrated Protection



Unverified/Unrated Protection



Roof covering Ispects and West Florida Home Inspections LLC | 239-896-3986 | 941-757-3696 | Info@Ispects.me